

# NET ZERO EMERGING LEADER INTERNSHIP

**GBD ARCHITECTS | ENERGY TRUST OF OREGON** 



The urban built environment is responsible for 75% of annual global GHG emissions: buildings alone account for 39%.

Eliminating these emissions is the key to addressing climate change and meeting Paris Climate Agreement targets.



#### GAUGING WHERE YOUR FIRM IS AT:

#### QUICK SELF - CHECK

Are you using the AIA Design Data Exchange?

Do you keep a LEED Portfolio?

Do you have and use a Sustainability Action Plan?

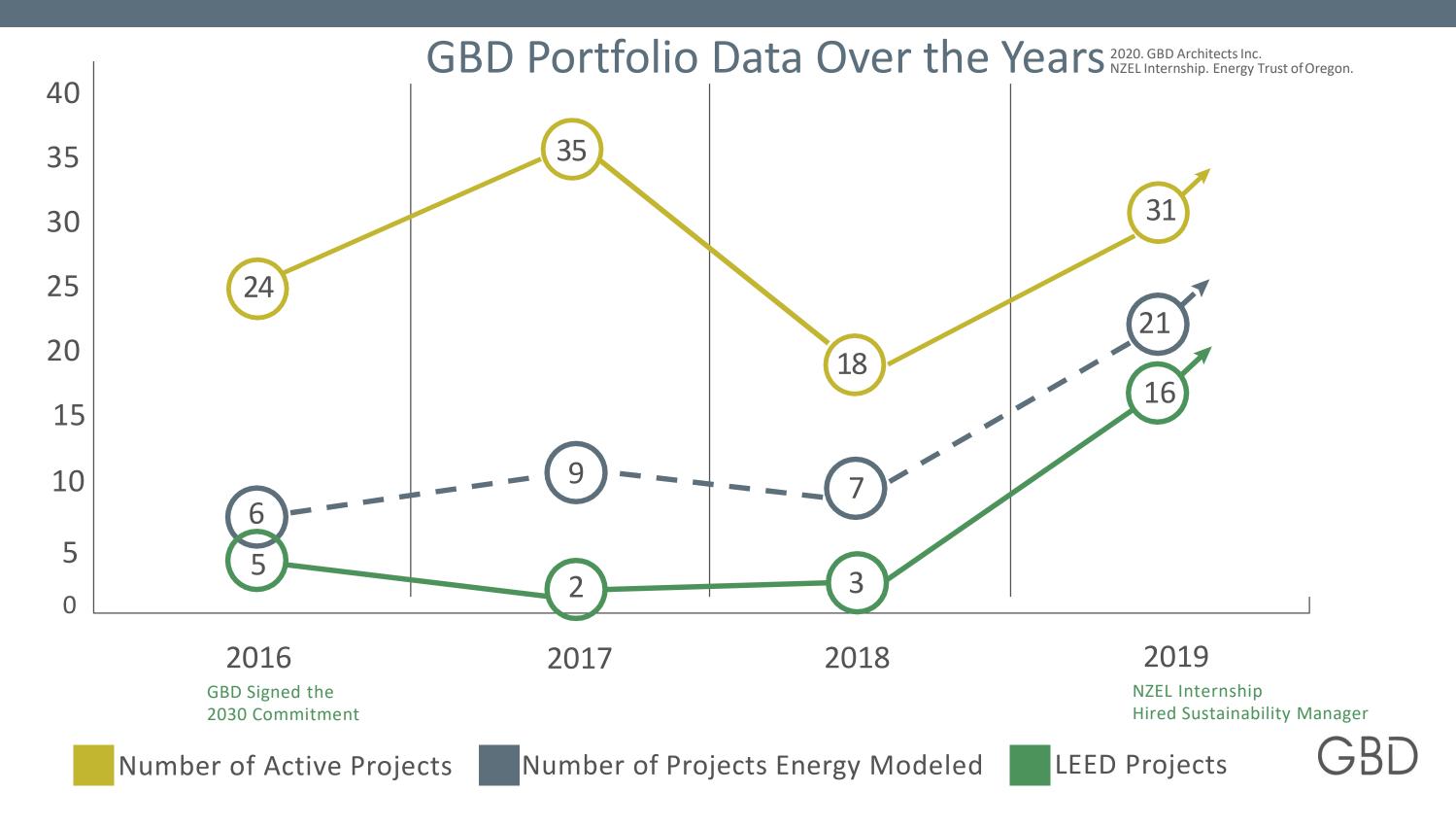
Building codes are changing - are you ready?

What are your daily office practices for sustainability?

What are you wanting to learn more about?



#### INTERPRETING WHAT IS ALREADY BEING ACCOMPLISHED...



#### WHAT DOES THE DATA TELL US? CLOSING THE GAPS

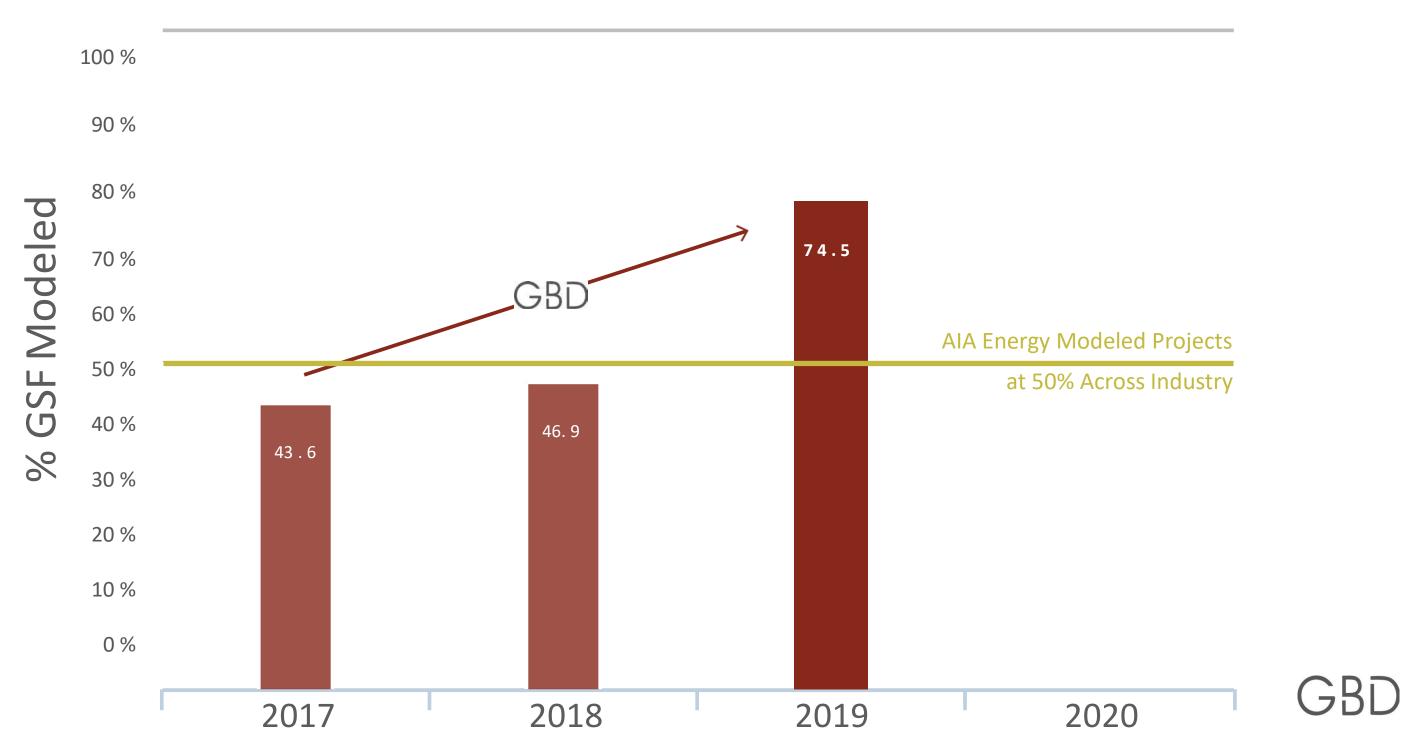
#### Predicted EUI Reduction x GBD 2019 Portfolio 2020. GBD Architects Inc. NZEL Internship. Energy Trust of Oregon.





## WHAT DOES THE DATA TELL US? CLOSING THE GAPS

# GBD Portfolio GSF% Modeled Over Years 2020. GBD Architects Inc. NZEL Internship. Energy Trust of Oregon.



#### UTILIZE YOUR TOOLBOX

What tools do we have to succeed?



Design Data Exchange (DDX)



· ② Energy Trust of Oregon



Sustainability Action Plan



Energy Modeling



Project Phase Report Card



Sustainability Team



LEED Archives



Continuing Education +

Certification opportunities for staff

#### Design Data Exchange (DDX)

- Cross Industry Comparison
- Open Source Resource

#### **Energy Trust of Oregon**

- Can provide funding for Energy Modeling
- Early Design Assistance

#### Sustainability Action Plan

- Goal setting tool that fosters best practice
- An educational tool to communicate with clients
- Industry wide commitment

#### Energy Modeling

- eQuest (Quick + Free)
- IES Virtual Environments (Most Popular)
- -TRACE 700 (Load Design + Energy)
- Insight 360 (Autodesk, Revit Plug-in)
- Climate Consultant (site analysis/conditions)
- COMFEM (windows + daylighting analysis)
- 2030 Palette 2030 challenge precedent examples



# CULTIVATING PORTFOLIO TRANSPARENCY ACROSS FIRM + INTO DESIGN PROCESS

Tracking and reporting can not only bring transparency to a firm but also serve as a platform for friendly in-house competition.

Project teams can compete with one another to meet and exceed sustainability goals set by the office.

#### GOING BEYOND THE STATUS QUO

At the forefront of the National Resilient Cities' trend, GBD pushed the boundary of what is possible with the design of the Lloyd Eco-District of Hassalo on 8th. The project was the first to globally achieve (LEED V4 ND) Platinum certification for neighborhood development.

59.5%

Increase in Project Energy Modeling From 2018. **67.7%**Of Active Projects

In 2019 had been Energy Modeled.

**3,448,720**GSF

Is the total floor area Energy Modeled for Active Projects In 2019. 47.4%

Average Predicted EUI Reduction for 2019 46% is the AIA pEUI avg.



# 50 LEED PROJECTS BY THE NUMBERS

GBD JUST CERTIFIED OUR 50™ LEED PROJECT. THE CUMULATIVE POSITIVE IMPACT OF THESE BUILDINGS IS ASTONISHING.

# CARBON

445 THOUSAND ACRES OF FOREST PRESERVED


=0

## WATER

379 MILLION GALLONS OF WATER SAVED

ENERGY

\$108 MILLION IN ENERGY SAVED







The DDX serves as both an inhouse tool and an industry wide open-source resource that firms can use to gauge progress.

CELEBRATE MILESTONES

## PRACTICE, BEST PRACTICE.

#### **NEXT STEPS + CONTINUED MOMENTUM**

- Regularly review goals set with Sustainability Action Plan
- In depth project case study followed by deep analysis
- Educate clients and encourage/support staff certifications
- Engage Office in Sustainability Challenges
- Set a sustainability framework for each new project on Day 1
- Have office Sustainability Champion keep portfolio organized
- Conduct an office Sustainability P.O.E. or Waste Audit



